

FEATURES

- o Non-contact design
- o Dry (oil-free) pumping chamber
- o Air-cooled & direct driven
- o Simple, Modular Construction
- o Suitable for Variable Speed Applications



VCX SERIES

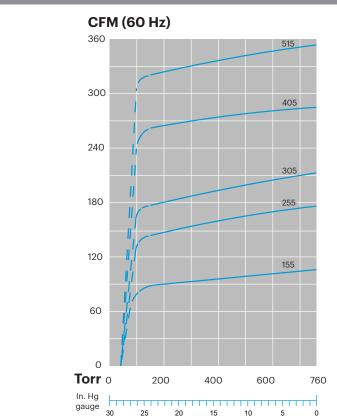
ROTARY CLAW

VACUUM PUMPS

The Airtech VCX positive displacement rotary claw design is air cooled, dry-running and noncontacting. These features, along with quality construction results in a vacuum pump that is extremely high in reliability and a long service life. The non-contact design eliminates internal wear and maintenance. No water levels to check due to air-cooled operation and no sealing or lubricating oil is needed in the pumping chamber.

The claw shaped rotors inside the pump housing rotate in opposite directions, compressing the air and discharging through a silencer to the atmosphere. The anti-suck back valve in the inlet flange prevents back flow into the pumping chamber. The two rotors are synchronized by gears that are oil lubricated to facilitate a long gear life.

PERFORMANCE CURVE

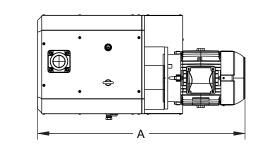


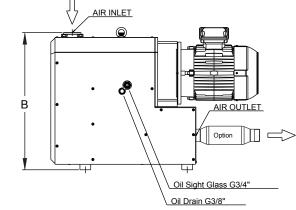


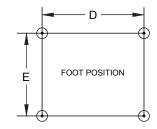
VCX SERIES ROTARY CLAW VACUUM PUMPS

Specifications are subject to change without notice. Please contact factory for specification updates.

DIMENSIONS (INCHES)







M10 tap Rubber Foot

| UII Drain G3/8 | | | | | | |
|----------------|---------|---------|---------|---------|--------|--|
| Model | VCX 155 | VCX 255 | VCX 305 | VCX 405 | VCX515 | |
| A | 35.3 | 39.3 | 41.3 | 52.2 | 52.8 | |
| В | 22.4 | 26.0 | 26.0 | 27.4 | 27.4 | |
| c | 17.2 | 19.7 | 19.7 | 23.1 | 23.1 | |
| D | 15.0 | 19.3 | 19.3 | 19.8 | 19.8 | |
| E | 14.0 | 15.7 | 15.7 | 18.1 | 18.1 | |
| | | | | | | |

PERFORMANCE DATA

| PERFORMANCE DATA | | | | | |
|--|-------------|-------------|-------------|-------------|-------------|
| Model | VCX 155 | VCX 255 | VCX 305 | VCX 405 | VCX515 |
| Capacity [CFM] | 106 | 176 | 212 | 282 | 353 |
| Ultimate vacuum (in. Hg) | 28.44 | 28.44 | 28.44 | 28.44 | 28.44 |
| Ultimate vacuum (continuous operation) | 25.5 | 24 | 24 | 24 | 24 |
| Motor Rating (HP) | 5 | 7.5 | 9 | 12 | 15 |
| Speed (RPM) | 3450 | 3450 | 3450 | 3450 | 3450 |
| Voltage | 208-230/460 | 208-230/460 | 208-230/460 | 208-230/460 | 208-230/460 |
| Full load amperage | 13.2-12/6 | 21-18.8/9.4 | 21-18.8/9.4 | 25-24/18 | 39-37/18.5 |
| Oil capacity (qt.) | 0.5 | 0.95 | 0.95 | 1.9 | 1.9 |
| Average noise level (dB[A]) | 77 | 79 | 80 | 78 | 80 |
| Inlet/outlet connections | 1.5″ | 2″ | 2″ | 3″ | 3″ |
| Weight (lbs)* | 302 | 430 | 496 | 565 | 639 |

AIRTECH, INC.

RUTHERFORD, NJ 07070 WWW.AIRTECHUSA.COM TEL: (888) 222-9940 FAX: (201) 569-1696

*Depends on motor manufacturer